

WAN DOWNLIGHT

Number of heads

Mounting Ceiling recessed

LED Array DC 500 mA 9,2W 945 lm 3000K CRI 80

Environment Indoor

OPTICAL

Light controller description Protection glass

Aiming Fixed
Light distribution symmetry Symmetric
Beam angle 80°

ELECTRICAL

Transformer availability Separate item
Transformer mounting Remote

Transformer type Electronic, Electronic dimmable, Electronic dimmable

I-10V, Electronic dimmable dali

Emergency Without Insulation class Class III

PHYSICAL

Cutout diameter (mm)114Diameter (mm)120Recessed depth (mm)98

Construction material Aluminium Weight (kg) 0,35





Wan Downlight

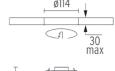
designed by Johanna Grawunder

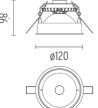
Embedded luminaire for LED light source. Power supply not included.

03.6154.30A White

03.6154.05A Polished aluminium

03.6154.14A Black
03.6154.GNA Green





CERTIFICATIONS



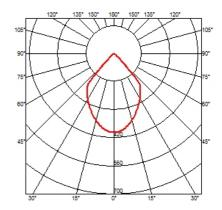












Flos.architectural@flos.com www.flos.com



Wan Downlight . Accessories

Power Supply







60.8650

Constant Current Power Supply for LED. 20W / 500 mA Non dimmable continuous current power supply 110/240V - 50/60Hz.



Constant Current Power Supply for LED. Mains Dimming. 32W Continuous current power supply of 32W, 230/240V - 50/60Hz with power current selected through adjustable 350/500/700 mA switch by trailing and leading edge dimming or push dimming.



Constant Current Power Supply for LED. Dimmable I-10V. 25W
Continuous current power supply of 25W, 120-240V - 50/60Hz with power current selected through adjustable 350/500/700mA I-10V switch or push dimming.



Wan Downlight designed by Johanna Grawunder

Embedded luminaire for LED light source. Power supply not included.

03.6154.30A White

03.6154.05A Polished aluminium

03.6154.14A Black

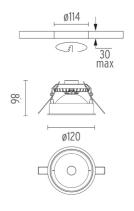
03.6154.GNA Green





Constant Current Power Supply for LED. Dimmable Dali / Dimmable I-10V / Push Dimming. 50W

Continuous current power supply of 25-50W, 220/240V - 50/60Hz with power current selected through adjustable 350/500/550/650/700/750/850/900/1050mA Dali switch, I-10V switch or push dimming.



CERTIFICATIONS



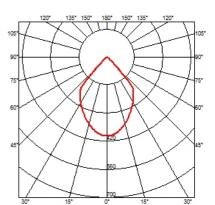












Flos.architectural@flos.com www.flos.com



Wan Downlight . Lamps



LED Array

Lamp category:

LED

Socket:

Special base

Lamp type:

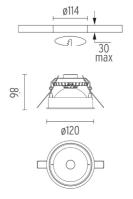
LED Array



Wan Downlight designed by Johanna Grawunder

Embedded luminaire for LED light source. Power supply not included.

03.6154.30A White
03.6154.05A Polished aluminium
03.6154.14A Black
03.6154.GNA Green



CERTIFICATIONS



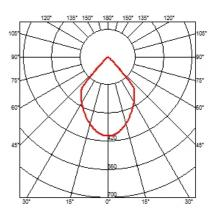
O3
PENDING







IP 44



Flos.architectural@flos.com